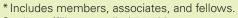
Psychology Subfields

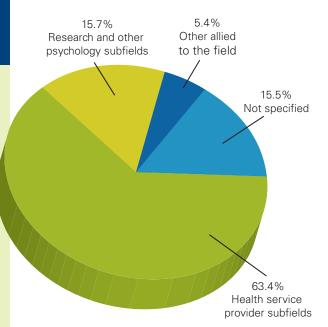
Member Breakdown by Subfields

HEALTH SERVICE PROVIDER SUBFIELDS	TOTAL	PERCENT OF TOTAL
Clinical	42,660	44.0
Child Clinical	3,180	3.3
Counseling	9,252	9.5
Geropsychology	328	.3
Health	1,433	1.5
School	3,181	3.3
Clinical Neuropsychology	920	.9
Forensic	532	.5
Sport Psychology	88	.1
RESEARCH AND OTHER SUBFIELDS		
Cognitive	845	.9
Community	588	.6
Comparative	63	.1
Developmental	2,351	2.4
Educational	1,748	1.8
Environmental	67	.1
Experimental	1,036	1.1
General/Methods and Systems	611	.6
Industrial/Organizational	3,782	3.9
Neurosciences	631	.7
Personality	386	.4
Physiological/Psychobiology	281	.3
Psychopharmacology	189	.2
Quantitative/Math/Psychometrics/Stats	498	.5
Social	2,028	2.1
FIELDS OUTSIDE OF PSYCHOLOGY		
Others Allied to the Field	5,265	5.4
Not Specified	15,001	15.5
TOTAL	97,007	100.0

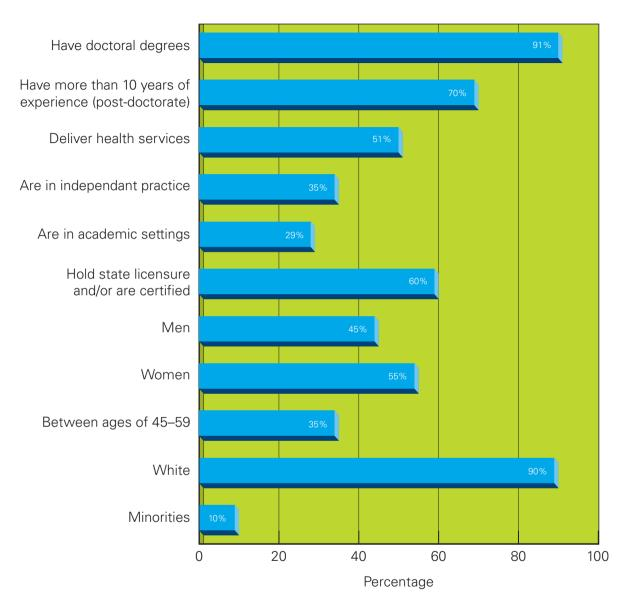


Student affiliates totalled 51,192.

Source: Current Major Field of APA Members by Membership Status, 2008. Compiled by APA Center for Workforce Studies.



Source: Current Major Field of APA Members by Membership Status, 2008.



\$85,000 was the overall median annual earned income in 2008 (\$58,000 for master's level)¹. *Sources:* 2008 APA Membership Directory. ¹2009 Salaries in Psychology, special analysis. Compiled by APA Center for Workforce Studies, 2009